



Task 3 – Reading into Writing: Sugar

At a glance

Level: ISE I

Focus: Task 3 – Reading into writing

Aims: To develop skills for the reading into writing part of the ISE I exam; namely, the skills of understanding the gist of four texts, making connections between them and synthesising them into a piece of writing

Objectives: To understand four texts and use them to produce a report on sugar and health

Skill: Skimming and identifying gist, making connections between texts, planning and writing an essay

Topic: Health & Fitness – Sugar and Diet

Language functions: Giving reasons and opinion, expressing obligations, making predictions, quantifying and comparing

Lexis: Health issues, food, farming and diet

Materials needed: One copy of the student worksheet per student, paper and pens

Timing: 1 hour to 1.5 hours

Procedure

Preparation

- 1. Prepare the classroom so learners can work in pairs and fours.
- 2. Print one student worksheet per student.
- 3. Cut out the reading texts and leave face down on the desks so that one pair has the first two texts and an adjacent pair has the next two texts.
- 4. Have copies of the worksheets in the middle of the tables face down, ready to be accessed later.



In class

- 1. Start the class by telling the students that they will look at skills needed for ISE I Task 3 Reading into writing. Ask learners what they know about Task 3 of the ISE Reading & Writing exam.
- 2. In pairs, get the learners to ask their partner:

"How much sugar do you think you eat every day?"

3. Split the class into two halves, A and B. Write the four words for each group on the board (see table below) and ask them if they know their meaning – if not – allow them to use the resources available to look them up (dictionaries, phones if allowed, etc.). Nominate one learner from A to define one of the words. Then that learner peer nominates someone from the other side to define a word and to nominate the next person.

A	В
companies (n.)	tax (n.)
responsible (adj.)	obesity (n.)
packets (n.)	blood pressure (n.)
blame (v.)	diet (n.)

(*n.b.* alternatively, if you are worried about not having sufficient time for the reading/writing, you could simply pre-teach whichever words from the list you feel that students won't be aware of)

- 4. Ask learners in their pairs to turn over their two texts on the table and spend five to ten minutes reading and discussing them.
- 5. Ask the students in their pairs to get together with a different pair (a pair that discussed a different text to theirs). Ask them, as a four, to look at Task A on their worksheets and to correct the information also identifying which text allowed them to correct it. This should not only help them identify the gist of each text but is also relevant practice for the true or false aspect of tasks 1 & 2 in the ISE Reading & Writing exam.
- 6. Check answers in open-class.
- Now ask the students in their groups to complete Task B, where they
 must identify which *two* texts provide them with the information
 given. This allows them to continue sharing information from the texts
 as well as encouraging them to make connections between them a
 skill required for Task 3 of the ISE Reading & Writing exam.



- 8. Check answers in open-class.
- 9. Inform the learners that they are now going to write an essay. Ask them what they know about essay writing for ISE:

How many words should it have?

How should it be organised (in paragraphs)?

What style should it have – formal or informal?

Also, bring to their attention the need to use modals or semi-modals such as 'must', 'have to', 'need to', 'will' and 'might' to express obligation and possibility.

- 10. Instruct the learners that they are now going to use the information from the texts to write an essay that:
 - 1) explains why the amount of sugar we eat is important
 - 2) gives their opinion on the best way to control the sugar in our diet
- 11. Ask the students to return to their original pairs to complete Task C (the essay planner). They should identify three ideas from three of the different texts to answer each part of the question. Direct the students to Task C where their ideas can be written in the designated boxes. They can then make notes in the central box as to how to help them organise their paragraphs. This training should be transferrable to the exam; it encourages them to make more effective notes for planning Task 3 answers. Therefore, learners should compare their notes with other pairs and discuss them.
- 12. Whilst the learners are writing their essay plans, monitor and give feedback where necessary.
- 13. Now ask the learners to write their essay on a fresh piece of paper it should be between 100 and 130 words long and to spend no longer than 30 minutes on it. Ask them to continue working in their pairs, helping and checking each other, and to write one paragraph each. Bring to their attention the need to use modals or semi-modals such as 'must', 'have to', 'need to', 'will' and 'might' to express obligation and possibility.
- 14. (Optional). When finished, learners may display their essays on the walls of the classroom. The class can then move around the class, reading and possibly leaving comments on each other's essays.



Extension activity

- 1. If the class has odd numbers, a more advanced student may work on their own with two texts rather than in a pair. Also, if the class does not split into fours, a more advanced pair could have all four texts.
- 2. Any advanced pairs that finish early could be asked to check the work of other pairs; in particular supporting them with any sentence structure errors.
- 3. Early finishers could be asked to write an extension paragraph on how diet has changed in recent years and/or will change in the future.

Further support activity

- 1. Lower level learners could be paired with a stronger, supportive partner and could focus on the shorter texts (the second and fourth) in their pairs. If they are slower at writing, they could write just the first and last sentences of each paragraph, while their partner writes the rest.
- 2. Alternatively, slower pairs could be asked just to complete the second reading exercise (which two texts...). Rather than writing a full essay, they could be asked to note down key ideas from the texts and to write three sentences for each part of the prompt.

After class

Ask learners to look at the amount of sugar in the food they eat over a day. They could then try eating half the amount of sugar they usually have one day. Then, write a diary about how they felt about this and any surprises.



Reading & Writing

<u>Student Worksheet:</u> <u>Task 3 – Reading into Writing:</u> <u>Essay on Sugar</u>

Please cut out the following to make four separate texts

• The history of sugar started thousands of years ago in Southeast Asia. It was in India that people first discovered how to get the pure sugar juice out of the plant. People from all over Asia visited the country to find out more about this process. These included explorers from Spain and the Arab world. They brought sugar to Europe from the 12th century onwards.

- The Portuguese first took sugar to the Americas in the 15th century. Soon, the Caribbean became the largest growers of sugar. By the 18th century, sugar was very popular in Europe. Jam, candy, biscuits, tea and coffee became common foods.
- In the 20th century, farmers in America started making fructose syrup from corn. This is used in a lot of soft drinks and food. It became very important for farming in America but some people are worried about the health effects.

-	
0	-
~~	5
()	_
	8

В


2	Rosa	I think we eat too much sugar. People don't know how much they eat. Food companies must put more information on packets.
2	Miguel	You can't always blame the companies. People need to be more responsible about their diets. They need to have less candies, biscuits and soft drinks.
1	Ingrid	I think it is not easy for people to control their diets and eat less sugar. Governments must do more – they must make rules so companies have to put less sugar in food and drinks.



С

D

In 1971, a scientist called John Yudkin wrote a book called 'Pure, White and Deadly' about the negative effects of sugar. Many people disagreed with him at the time but, now, a group of health experts and academics have come together to start a group called "Action Against Sugar".	, , , ,
They want governments to stop companies from advertising foods with a lot of sugar in them. They say that sugar - rather than fat - is the big problem for people's health. According to them, if you eat too much sugar, it will lead to problems like obesity and high blood pressure.	sugary foods to make them more expensive. But some people think this will make things worse for poorer people. Also, a lot of farming







Task A: Correct these sentences:

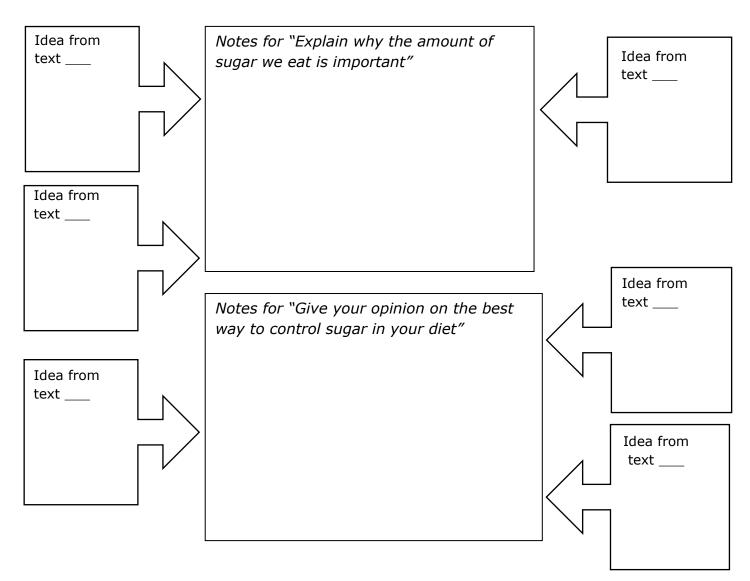
- 1. The amount of sugar people in America eat has gone up a little bit in 200 years. (Which text? ____)
- People have the same opinion on the question 'Are governments or people responsible for the amount of sugar we eat?' (Which text?
 ____)
- 3. A group of scientists have started a group which talks about the health problems which can come from fat. (Which text? ____)
- Growing and eating sugar is quite modern we've done it for about 100 years. (Which text? ____)

Task B: Which two texts give you the following ideas?

- Sugar from corn is very important for American farming so they don't want new rules around sugar in food. (Texts _____ & ____)
- Sugar has been popular for centuries but we've eaten more and more since the 18th century. (Texts _____ & ____)
- There are some rules governments could make about adverts, putting less sugar in food and taxes. (Texts _____ & ____)



Task C: Make notes in the boxes to plan your essay





Answer Key:

Task A: Correct these sentences:

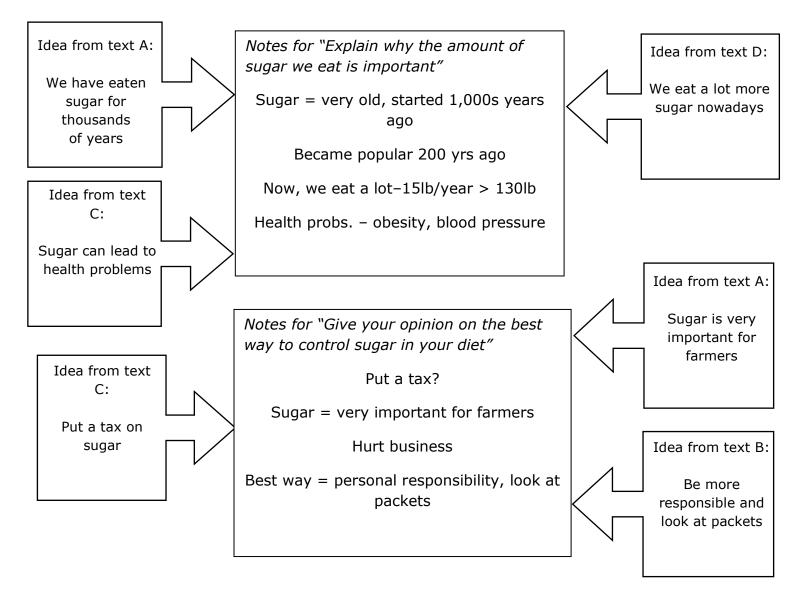
- The amount of sugar people in America eat has gone up <u>a lot</u> in 200 years. (Which text? D)
- 2. People have <u>different</u> opinions on the question 'Are governments or people responsible for the amount of sugar we eat?' (Which text? **B**)
- 3. A group of scientists have started a group which talks about the health problems which can come from <u>sugar</u>. (Which text? **C**)
- Growing and eating sugar is <u>very old</u> we've done it for <u>thousands</u>
 <u>of</u> years. (Which text? A)

Task B: Which two texts give you the following ideas?

- Sugar from corn is very important for American farming so they don't want new rules around sugar in food. (Texts A & C)
- Sugar has been popular for centuries but we've eaten more and more since the 18th century. (Texts A & D)
- There are some rules governments could make about adverts, putting less sugar in food and taxes. (Texts B & C)



Task C: Make notes in the boxes to plan your essay (Sample answer)



Original Sources

Text A adapted from

http://en.wikipedia.org/wiki/History of sugar

Texts B & C adapted from

http://www.independent.co.uk/life-style/health-and-families/health-news/issugar-the-new-evil-arguments-for-and-against-the-grain-9171543.html

http://www.dailymail.co.uk/home/you/article-2568682/Special-report-Sugarbitter-truth.html

Text D adapted from

http://www.richmondinstitute.com/u-s-consumption-of-sugar-a-not-so-sweetreality